

### CITY OF MARLBOROUGH BOARD OF HEALTH

Joseph Tennyson, MD, Chair James Griffin, Vice Chair Robin Williams, Member Tel (508) 460-3751

## Confirmed Coronavirus Cases in the City of Marlborough 12/16/2020

MARLBOROUGH*		
Total Cases	2409	
Recovered	1994	
Deaths	76	
Active	339	

Ave Daily Incidence Rate per 100K population (11/29/20 – 12/12/20)**	81.3
Testing Positivity Rate (Reported weekly on Friday)	6.09%

<sup>\*</sup> Data shown is cumulative and accurate as reported to the Marlborough Health Dept. at 10:00 am on the day of posting. Numbers will be updated on MWF and may post more often as circumstances warrant. Daily fluctuations of numbers, either up or down, may occur once permanent residence is established. Data is pulled from "Event Date" in the Maven reporting system.



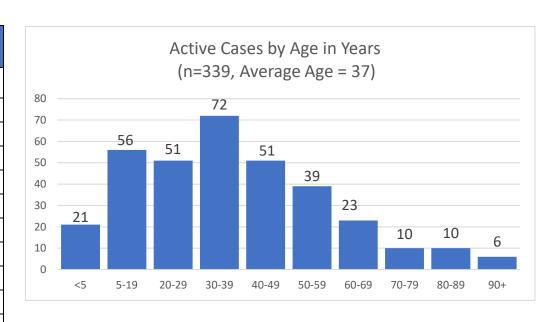
### CITY OF MARLBOROUGH

**BOARD OF HEALTH** 

Joseph Tennyson, MD, Chair James Griffin, Vice Chair Robin Williams, Member Tel (508) 460-3751

# Current Active Confirmed Coronavirus Cases in the City of Marlborough (12/16/2020)

Active Cases by Age (n=339)			
Age in yrs	Count	%	
<5	21	6	
5-19	56	17	
20-29	51	15	
30-39	72	21	
40-49	51	15	
50-59	39	12	
60-69	23	7	
70-79	10	3	
80-89	10	3	
90+	6	2	



<sup>\*</sup> Data shown is cumulative and accurate as reported to the Marlborough Health Dept. at 10:00 am on the day of posting. Numbers will be updated on MWF and may post more often as circumstances warrant. Daily fluctuations of numbers, either up or down, may occur once permanent residence is established. Data is pulled from "Event Date" in the Maven reporting system.

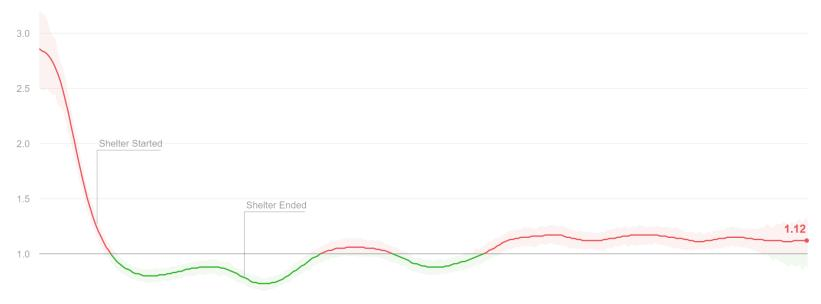


#### CITY OF MARLBOROUGH BOARD OF HEALTH

Joseph Tennyson, MD, Chair James Griffin, Vice Chair Robin Williams, Member Tel (508) 460-3751

# EFFECTIVE REPRODUCTIO RATE\* - R<sub>t</sub> 12/16/2020

 $R_t$  is the average number of people who become infected by an infectious person. If it's above 1.0, COVID-19 will spread quickly. If it's below 1.0, infections will slow.



3/83/153/223/29 4/54/124/194/26 5/35/105/175/245/31 6/76/146/216/28 7/57/127/197/26 8/2 8/98/168/238/30 9/69/139/209/2710/40/110/180/2511/111/81/151/221/2912/62/13

\*Source for this graph is: <a href="https://rt.live/us/MA">https://rt.live/us/MA</a>



### **CITY OF MARLBOROUGH**

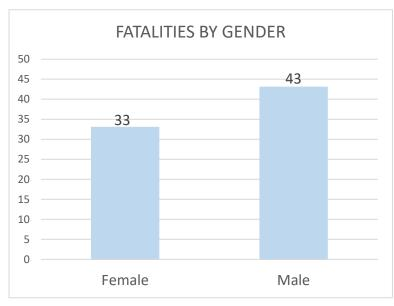
#### **BOARD OF HEALTH**

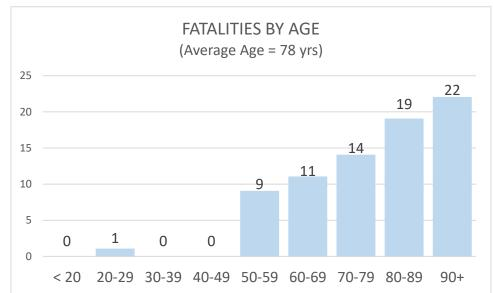
Joseph Tennyson, MD, Chair James Griffin, Vice Chair Robin Williams, Member Tel (508) 460-3751

#### **Confirmed Coronavirus Fatalities in the City of Marlborough**

(Total cases = 76, Cumulative Data)

#### 12/16/2020





<sup>\*</sup> Data shown is cumulative and accurate as reported to the Marlborough Health Dept. at 10:00 am on the day of posting. Numbers will be updated on MWF and may post more often as circumstances warrant. Daily fluctuations of numbers, either up or down, may occur once permanent residence is established. Data is pulled from "Event Date" in the Maven reporting system.



### CITY OF MARLBOROUGH

**BOARD OF HEALTH** 

Joseph Tennyson, MD, Chair James Griffin, Vice Chair Robin Williams, Member Tel (508) 460-3751

## Total Confirmed Coronavirus Cases in the City of Marlborough (12/16/2020)

Total Cases by Age (n=2409)			
Age in yrs	Count	%	
<5	58	2	
5-19	315	13	
20-29	391	16	
30-39	449	19	
40-49	376	16	
50-59	348	14	
60-69	221	9	
70-79	106	4	
80-89	90	4	
90+	55	2	

