

#### CITY OF MARLBOROUGH BOARD OF HEALTH

Joseph Tennyson, MD, Chair James Griffin, Vice Chair Robin Williams, Member Tel (508) 460-3751

# Confirmed Coronavirus Cases in the City of Marlborough 12/11/2020

MARLBOROUGH*		
Total Cases	2285	
Recovered	1864	
Deaths	76	
Active	345	

Ave Daily Incidence Rate per 100K population (11/20/20 – 12/03/20)**	64.6
Testing Positivity Rate (Reported weekly on Friday)	6.09%

Source: Marlborough Health Dept. – 2020

<sup>\*</sup> Data shown is cumulative and accurate as reported to the Marlborough Health Dept. at 10:00 am on the day of posting. Numbers will be updated on MWF and may post more often as circumstances warrant. Daily fluctuations of numbers, either up or down, may occur once permanent residence is established. Data is pulled from "Event Date" in the Maven reporting system.



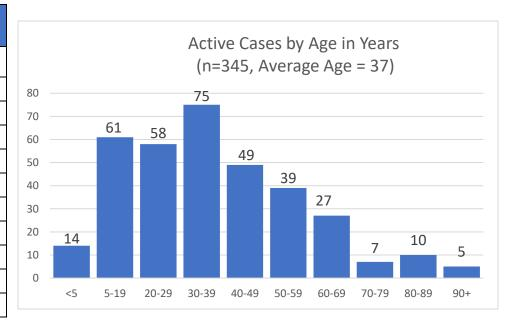
### CITY OF MARLBOROUGH

**BOARD OF HEALTH** 

Joseph Tennyson, MD, Chair James Griffin, Vice Chair Robin Williams, Member Tel (508) 460-3751

# Current Active Confirmed Coronavirus Cases in the City of Marlborough (12/11/2020)

Active Cases by Age (n=345)			
Age in yrs	Count	%	
<5	14	4	
5-19	61	18	
20-29	58	17	
30-39	75	22	
40-49	49	14	
50-59	39	11	
60-69	27	8	
70-79	7	2	
80-89	10	3	
90+	5	1	



Source: Marlborough Health Dept. -2020

<sup>\*</sup> Data shown is cumulative and accurate as reported to the Marlborough Health Dept. at 10:00 am on the day of posting. Numbers will be updated on MWF and may post more often as circumstances warrant. Daily fluctuations of numbers, either up or down, may occur once permanent residence is established. Data is pulled from "Event Date" in the Maven reporting system.

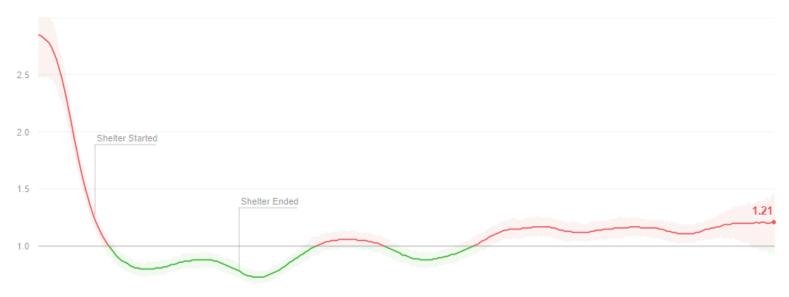


#### CITY OF MARLBOROUGH BOARD OF HEALTH

Joseph Tennyson, MD, Chair James Griffin, Vice Chair Robin Williams, Member Tel (508) 460-3751

# EFFECTIVE REPRODUCTIO RATE\* - R<sub>t</sub> 12/11/2020

 $R_t$  is the average number of people who become infected by an infectious person. If it's above 1.0, COVID-19 will spread quickly. If it's below 1.0, infections will slow.



3/83/153/223/29 4/54/124/194/26 5/35/105/175/245/31 6/76/146/216/28 7/57/127/197/26 8/2 8/98/168/238/30 9/69/139/209/2710/40/110/180/2511/11/181/121/2912912/6

\*Source for this graph is: https://rt.live/us/MA

Source: Marlborough Health Dept. – 2020



#### **CITY OF MARLBOROUGH**

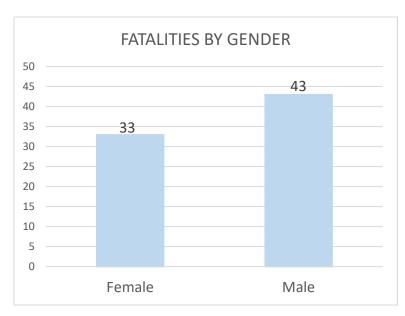
#### **BOARD OF HEALTH**

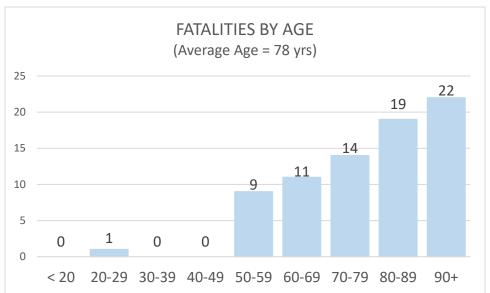
Joseph Tennyson, MD, Chair James Griffin, Vice Chair Robin Williams, Member Tel (508) 460-3751

#### **Confirmed Coronavirus Fatalities in the City of Marlborough**

(Total cases = 76, Cumulative Data)

12/11/2020





Source: Marlborough Health Dept. -2020

<sup>\*</sup> Data shown is cumulative and accurate as reported to the Marlborough Health Dept. at 10:00 am on the day of posting. Numbers will be updated on MWF and may post more often as circumstances warrant. Daily fluctuations of numbers, either up or down, may occur once permanent residence is established. Data is pulled from "Event Date" in the Maven reporting system.



## CITY OF MARLBOROUGH

**BOARD OF HEALTH** 

Joseph Tennyson, MD, Chair James Griffin, Vice Chair Robin Williams, Member Tel (508) 460-3751

# Total Confirmed Coronavirus Cases in the City of Marlborough (12/11/2020)

Total Cases by Age (n=2285)			
Age in yrs	Count	%	
<5	48	2	
5-19	294	13	
20-29	373	16	
30-39	418	18	
40-49	362	16	
50-59	332	15	
60-69	213	9	
70-79	102	4	
80-89	90	4	
90+	53	2	

