

CITY OF MARLBOROUGH BOARD OF HEALTH

Joseph Tennyson, MD, Chair James Griffin, Vice Chair Robin Williams, Member Tel (508) 460-3751

Confirmed Coronavirus Cases in the City of Marlborough 12/09/2020

MARLBOROUGH*		
Total Cases	2179	
Recovered	1799	
Deaths	76	
Active	304	
Ave Daily Incidence Rate per 100K population	54.5	

Ave Daily Incidence Rate per 100K population (11/20/20 – 12/03/20)**	54.5
Testing Positivity Rate (Reported weekly on Friday)	4.78%

^{*} Data shown is cumulative and accurate as reported to the Marlborough Health Dept. at 10:00 am on the day of posting. Numbers will be updated on MWF and may post more often as circumstances warrant. Daily fluctuations of numbers, either up or down, may occur once permanent residence is established. Data is pulled from "Event Date" in the Maven reporting system.

Source: Marlborough Health Dept. – 2020



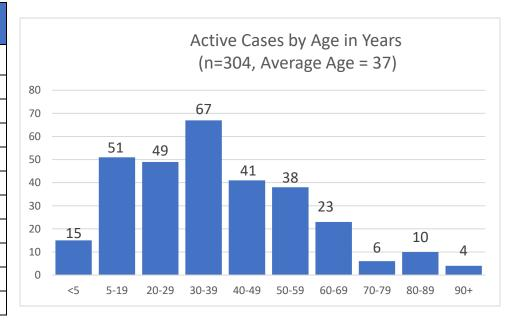
CITY OF MARLBOROUGH

BOARD OF HEALTH

Joseph Tennyson, MD, Chair James Griffin, Vice Chair Robin Williams, Member Tel (508) 460-3751

Current Active Confirmed Coronavirus Cases in the City of Marlborough (12/09/2020)

Active Cases by Age (n=304)			
Age in yrs	Count	%	
<5	15	5	
5-19	51	17	
20-29	49	16	
30-39	67	22	
40-49	41	13	
50-59	38	13	
60-69	23	8	
70-79	6	2	
80-89	10	3	
90+	4	1	



Source: Marlborough Health Dept. -2020

^{*} Data shown is cumulative and accurate as reported to the Marlborough Health Dept. at 10:00 am on the day of posting. Numbers will be updated on MWF and may post more often as circumstances warrant. Daily fluctuations of numbers, either up or down, may occur once permanent residence is established. Data is pulled from "Event Date" in the Maven reporting system.

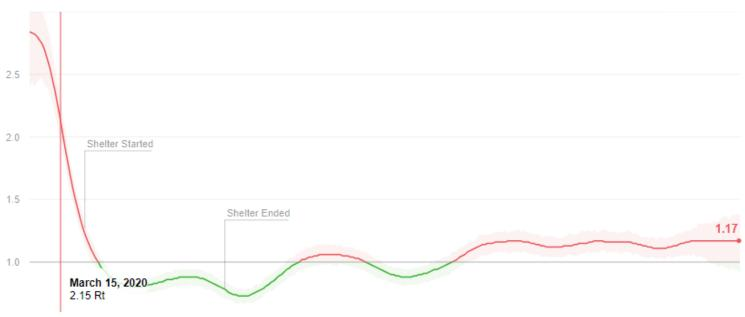


CITY OF MARLBOROUGH BOARD OF HEALTH

Joseph Tennyson, MD, Chair James Griffin, Vice Chair Robin Williams, Member Tel (508) 460-3751

EFFECTIVE REPRODUCTIO RATE* - R_t 12/09/2020

 R_t is the average number of people who become infected by an infectious person. If it's above 1.0, COVID-19 will spread quickly. If it's below 1.0, infections will slow.



3/83/153/223/29 4/54/124/194/26 5/35/105/175/245/31 6/76/146/216/28 7/57/127/197/26 8/2 8/98/168/238/30 9/69/139/209/2710/40/1110/180/2511/111/81/121/291/2912/6

*Source for this graph is: https://rt.live/us/MA

Source: Marlborough Health Dept. – 2020



CITY OF MARLBOROUGH

BOARD OF HEALTH

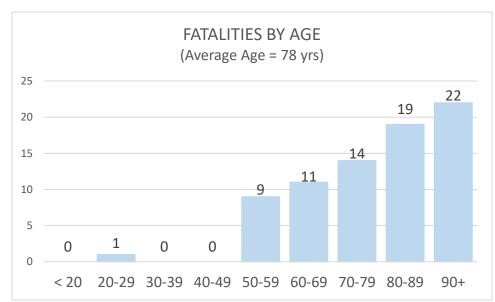
Joseph Tennyson, MD, Chair James Griffin, Vice Chair Robin Williams, Member Tel (508) 460-3751

Confirmed Coronavirus Fatalities in the City of Marlborough

(Total cases = 76, Cumulative Data)

12/09/2020





Source: Marlborough Health Dept. – 2020

^{*} Data shown is cumulative and accurate as reported to the Marlborough Health Dept. at 10:00 am on the day of posting. Numbers will be updated on MWF and may post more often as circumstances warrant. Daily fluctuations of numbers, either up or down, may occur once permanent residence is established. Data is pulled from "Event Date" in the Maven reporting system.



CITY OF MARLBOROUGH

BOARD OF HEALTH

Joseph Tennyson, MD, Chair James Griffin, Vice Chair Robin Williams, Member Tel (508) 460-3751

Total Confirmed Coronavirus Cases in the City of Marlborough (12/09/2020)

Total Cases by Age (n=2179)			
Age in yrs	Count	%	
<5	47	2	
5-19	240	11	
20-29	382	18	
30-39	395	18	
40-49	345	16	
50-59	322	15	
60-69	207	9	
70-79	100	5	
80-89	89	4	
90+	52	2	

