

#### CITY OF MARLBOROUGH BOARD OF HEALTH

Joseph Tennyson, MD, Chair James Griffin, Vice Chair Robin Williams, Member Tel (508) 460-3751

### Confirmed Coronavirus Cases in the City of Marlborough 12/02/2020

MARLBOROUGH*		
Total Cases	1939	
Recovered	1676	
Deaths	72	
Active	191	

Ave Daily Incidence Rate per 100K population (11/15/20 – 11/28/20)**	38.8
Testing Positivity Rate (Reported weekly on Friday)	4.52%

Source: Marlborough Health Dept. – 2020

<sup>\*</sup> Data shown is cumulative and accurate as reported to the Marlborough Health Dept. at 10:00 am on the day of posting. Numbers will be updated on MWF and may post more often as circumstances warrant. Daily fluctuations of numbers, either up or down, may occur once permanent residence is established. Data is pulled from "Event Date" in the Maven reporting system.

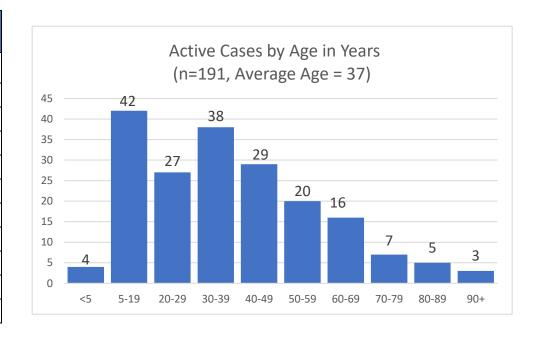


#### CITY OF MARLBOROUGH BOARD OF HEALTH

Joseph Tennyson, MD, Chair James Griffin, Vice Chair Robin Williams, Member Tel (508) 460-3751

### Current Active Confirmed Coronavirus Cases in the City of Marlborough (12/02/2020)

Active Cases by Age (n=191)			
Age in yrs	Count	%	
<5	4	2	
5-19	42	22	
20-29	27	14	
30-39	38	20	
40-49	29	15	
50-59	20	10	
60-69	16	8	
70-79	7	4	
80-89	5	3	
90+	3	2	



Source: Marlborough Health Dept. – 2020

<sup>\*</sup> Data shown is cumulative and accurate as reported to the Marlborough Health Dept. at 10:00 am on the day of posting. Numbers will be updated on MWF and may post more often as circumstances warrant. Daily fluctuations of numbers, either up or down, may occur once permanent residence is established. Data is pulled from "Event Date" in the Maven reporting system.



#### CITY OF MARLBOROUGH BOARD OF HEALTH

Joseph Tennyson, MD, Chair James Griffin, Vice Chair Robin Williams, Member Tel (508) 460-3751

# EFFECTIVE REPRODUCTIO RATE\* - R<sub>t</sub> 12/02/2020

 $R_t$  is the average number of people who become infected by an infectious person. If it's above 1.0, COVID-19 will spread quickly. If it's below 1.0, infections will slow.



3/83/153/223/29 4/54/124/194/26 5/35/105/175/245/31 6/76/146/216/28 7/57/127/197/26 8/2 8/98/168/238/30 9/69/139/209/2710/410/110/180/2511/11/181/121/129

\*Source for this graph is: <a href="https://rt.live/us/MA">https://rt.live/us/MA</a>

Source: Marlborough Health Dept. – 2020



### CITY OF MARLBOROUGH

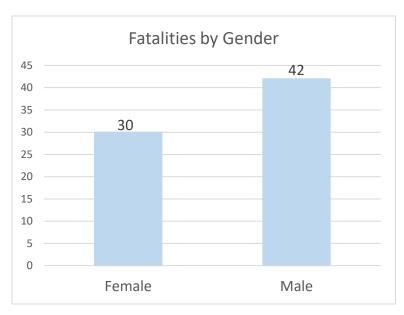
#### **BOARD OF HEALTH**

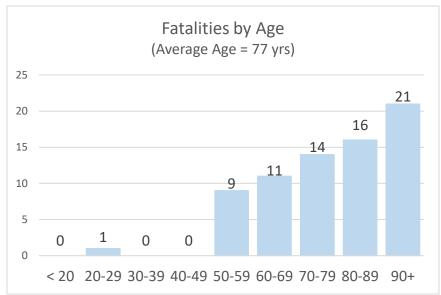
Joseph Tennyson, MD, Chair James Griffin, Vice Chair Robin Williams, Member Tel (508) 460-3751

#### **Confirmed Coronavirus Fatalities in the City of Marlborough**

(Total cases = 72, Cumulative Data)

12/02/2020





Source: Marlborough Health Dept. -2020

<sup>\*</sup> Data shown is cumulative and accurate as reported to the Marlborough Health Dept. at 10:00 am on the day of posting. Numbers will be updated on MWF and may post more often as circumstances warrant. Daily fluctuations of numbers, either up or down, may occur once permanent residence is established. Data is pulled from "Event Date" in the Maven reporting system.



### CITY OF MARLBOROUGH

**BOARD OF HEALTH** 

Joseph Tennyson, MD, Chair James Griffin, Vice Chair Robin Williams, Member Tel (508) 460-3751

## Total Confirmed Coronavirus Cases in the City of Marlborough (12/02/2020)

Total Cases by Age (n=1939)			
Age in yrs	Count	%	
<5	34	2	
5-19	231	12	
20-29	316	16	
30-39	343	18	
40-49	309	16	
50-59	289	15	
60-69	188	10	
70-79	97	5	
80-89	82	4	
90+	50	3	

