

Joseph Tennyson, MD, Chair James Griffin, Vice Chair Robin Williams, Member Tel (508) 460-3751

Confirmed Coronavirus Cases in the City of Marlborough 11/11/2020

MARLBOROUGH*			
Total Cases	1556		
Recovered	1430		
Deaths	72		
Active	54		
	•		

Ave Daily Incidence Rate per 100K population (10/25/20 – 11/07/20)**	18.4
Testing Positivity Rate (Reported weekly on Friday)	3.29%

Source: Marlborough Health Dept. -2020

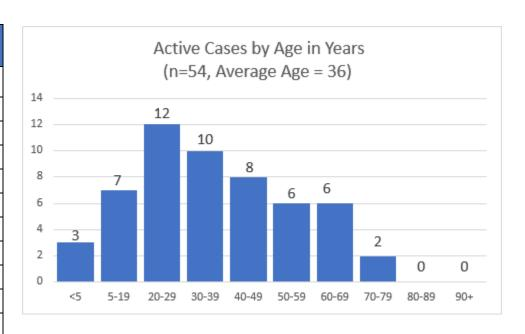
^{*} Data shown is cumulative and accurate as reported to the Marlborough Health Dept. at 10:00 am on the day of posting. Numbers will be updated on MWF and may post more often as circumstances warrant. Daily fluctuations of numbers, either up or down, may occur once permanent residence is established. Data is pulled from "Event Date" in the Maven reporting system.



Joseph Tennyson, MD, Chair James Griffin, Vice Chair Robin Williams, Member Tel (508) 460-3751

Current Active Confirmed Coronavirus Cases in the City of Marlborough (11/11/2020)

Active Cases by Age (n=54)			
Age in yrs	Count	%	
<5	3	6	
5-19	7	13	
20-29	12	22	
30-39	10	19	
40-49	8	15	
50-59	6	11	
60-69	6	11	
70-79	2	4	
80-89	0	0	
90+	0	0	



Source: Marlborough Health Dept. – 2020

^{*} Data shown is cumulative and accurate as reported to the Marlborough Health Dept. at 10:00 am on the day of posting. Numbers will be updated on MWF and may post more often as circumstances warrant. Daily fluctuations of numbers, either up or down, may occur once permanent residence is established. Data is pulled from "Event Date" in the Maven reporting system.

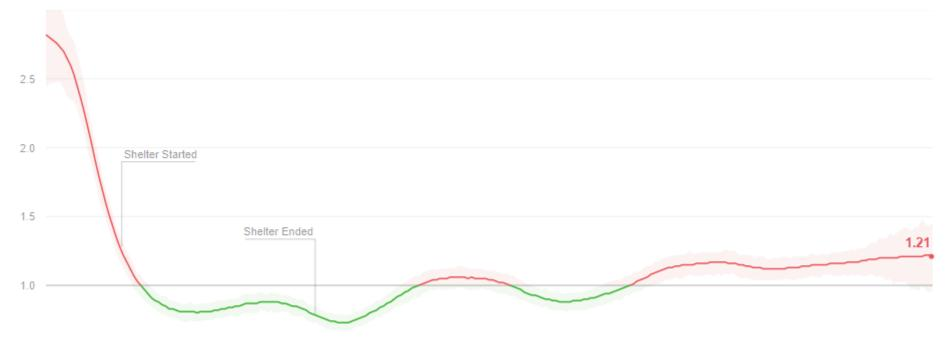


Joseph Tennyson, MD, Chair James Griffin, Vice Chair Robin Williams, Member Tel (508) 460-3751

EFFECTIVE REPRODUCTIO RATE* - R_t 11/11/2020

 R_t is the average number of people who become infected by an infectious person.

If it's above 1.0, COVID-19 will spread quickly. If it's below 1.0, infections will slow.



3/8 3/15 3/22 3/29 4/5 4/12 4/19 4/26 5/3 5/10 5/17 5/24 5/31 6/7 6/14 6/21 6/28 7/5 7/12 7/19 7/26 8/2 8/9 8/16 8/23 8/30 9/6 9/13 9/20 9/27 10/410/1110/1810/25 11/1 11/8

*Source for this graph is: https://rt.live/us/MA

Source: Marlborough Health Dept. – 2020

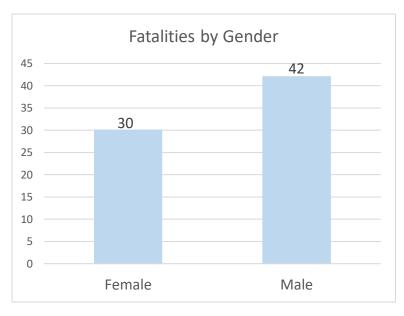


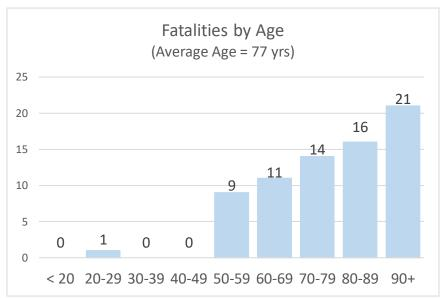
Joseph Tennyson, MD, Chair James Griffin, Vice Chair Robin Williams, Member Tel (508) 460-3751

Confirmed Coronavirus Fatalities in the City of Marlborough

(Total cases = 72, Cumulative Data)

11/11/2020





Source: Marlborough Health Dept. -2020

^{*} Data shown is cumulative and accurate as reported to the Marlborough Health Dept. at 10:00 am on the day of posting. Numbers will be updated on MWF and may post more often as circumstances warrant. Daily fluctuations of numbers, either up or down, may occur once permanent residence is established. Data is pulled from "Event Date" in the Maven reporting system.



Joseph Tennyson, MD, Chair James Griffin, Vice Chair Robin Williams, Member Tel (508) 460-3751

Total Confirmed Coronavirus Cases in the City of Marlborough (11/11/2020)

Total Cases by Age (n=1556)			
Age in yrs	Count	%	
<5	28	2	
5-19	166	11	
20-29	248	16	
30-39	268	17	
40-49	250	16	
50-59	235	15	
60-69	159	10	
70-79	80	5	
80-89	76	5	
90+	46	3	

