

CITY OF MARLBOROUGH BOARD OF HEALTH

Joseph Tennyson, MD, Chair James Griffin, Vice Chair Phillip Short, Member Tel (508) 460-3751

Confirmed Coronavirus Cases in the City of Marlborough 04/23/2021

MARLBOROUGH*		
Total Cases	4688	
Recovered	4497	
Deaths	117	
Active	74	
Ave Daily Incidence Rate per 100K population (04/19/21-04/06/21)**	24.6	
Testing Positivity Rate (Reported weekly on Friday)	4.24%	

Source: Marlborough Health Dept. – 2021

^{*} Data shown is cumulative and accurate as reported to the Marlborough Health Dept. at 10:00 am on the day of posting. Numbers will be updated on MWF and may post more often as circumstances warrant. Daily fluctuations of numbers, either up or down, may occur once permanent residence is established. Data is pulled from "Event Date" in the Maven reporting system.

^{**} Data presented processed in accordance with Mass. Department of Public Health (MDPH) weekly risk category characterization which is based on the "First Positive Specimen Date" and lags several days due to lab reporting limitations.



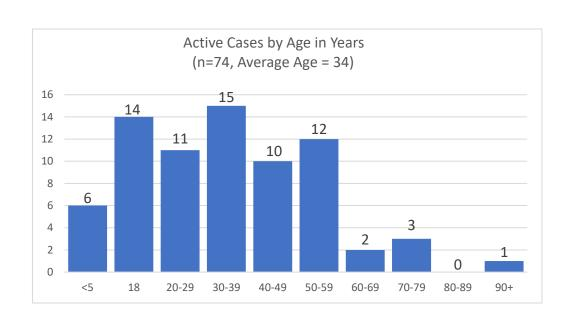
CITY OF MARLBOROUGH

BOARD OF HEALTH

Joseph Tennyson, MD, Chair James Griffin, Vice Chair Phillip Short, Member Tel (508) 460-3751

Current Active Confirmed Coronavirus Cases in the City of Marlborough (04/23/2021)

Active Cases by Age (n=74)			
Age in yrs.	Count	%	
<5	6	8	
5-19	14	19	
20-29	11	15	
30-39	15	20	
40-49	10	14	
50-59	12	16	
60-69	2	3	
70-79	3	4	
80-89	0	0	
90+	1	1	



Source: Marlborough Health Dept. -2021

^{*} Data shown is cumulative and accurate as reported to the Marlborough Health Dept. at 10:00 am on the day of posting. Numbers will be updated on MWF and may post more often as circumstances warrant. Daily fluctuations of numbers, either up or down, may occur once permanent residence is established. Data is pulled from "Event Date" in the Maven reporting system.



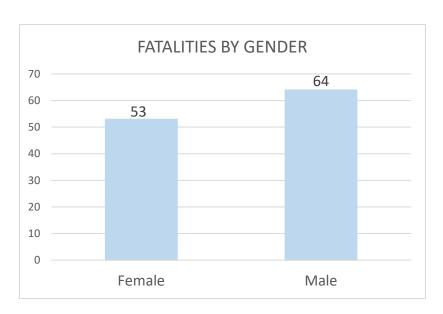
CITY OF MARLBOROUGH

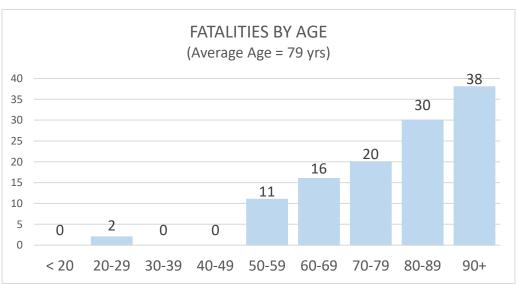
BOARD OF HEALTH

Joseph Tennyson, MD, Chair James Griffin, Vice Chair Phillip Short, Member Tel (508) 460-3751

Confirmed Coronavirus Fatalities in the City of Marlborough

(Total cases = 117, Cumulative Data) 04/23/2021





Source: Marlborough Health Dept. – 2021

^{*} Data shown is cumulative and accurate as reported to the Marlborough Health Dept. at 10:00 am on the day of posting. Numbers will be updated on MWF and may post more often as circumstances warrant. Daily fluctuations of numbers, either up or down, may occur once permanent residence is established. Data is pulled from "Event Date" in the Maven reporting system.

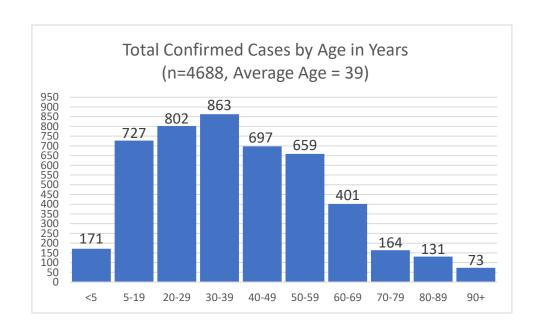


CITY OF MARLBOROUGH BOARD OF HEALTH

Joseph Tennyson, MD, Chair James Griffin, Vice Chair Phillip Short, Member Tel (508) 460-3751

Total Confirmed Coronavirus Cases in the City of Marlborough (04/23/2021)

Total Cases by Age (n=4688)			
Age in yrs.	Count	%	
<5	171	4%	
5-19	727	16%	
20-29	802	17%	
30-39	863	18%	
40-49	697	15%	
50-59	659	14%	
60-69	401	9%	
70-79	164	3%	
80-89	131	3%	
90+	73	2%	



^{*} Data shown is cumulative and accurate as reported to the Marlborough Health Dept. at 10:00 am on the day of posting. Numbers will be updated on MWF and may post more often as circumstances warrant. Daily fluctuations of numbers, either up or down, may occur once permanent residence is established. Data is pulled from "Event Date" in the Maven reporting system.

Source: Marlborough Health Dept. – 2021