

CITY OF MARLBOROUGH BOARD OF HEALTH

Joseph Tennyson, MD, Chair James Griffin, Vice Chair Robin Williams, Member Tel (508) 460-3751

Confirmed Coronavirus Cases in the City of Marlborough 02/10/2021

MARLBOROUGH*		
Total Cases	4039	
Recovered	3799	
Deaths	106	
Active	134	
Ave Daily Incidence Rate		

Ave Daily Incidence Rate per 100K population (2/06/21-01/24/21)**	35.0
Testing Positivity Rate (Reported weekly on Friday)	7.1%

^{*} Data shown is cumulative and accurate as reported to the Marlborough Health Dept. at 10:00 am on the day of posting. Numbers will be updated on MWF and may post more often as circumstances warrant. Daily fluctuations of numbers, either up or down, may occur once permanent residence is established. Data is pulled from "Event Date" in the Maven reporting system.

Source: Marlborough Health Dept. – 2020

^{**} Data presented processed in accordance with Mass. Department of Public Health (MDPH) weekly risk category characterization which is based on the "First Positive Specimen Date" and lags several days due to lab reporting limitations.

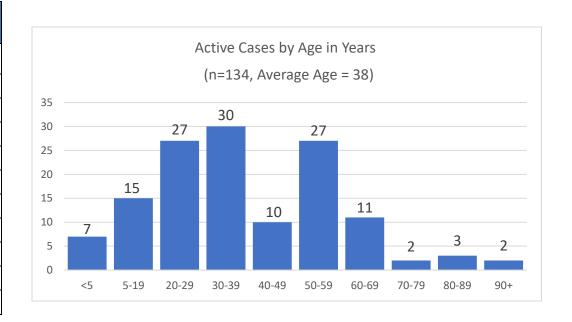


CITY OF MARLBOROUGH BOARD OF HEALTH

Joseph Tennyson, MD, Chair James Griffin, Vice Chair Robin Williams, Member Tel (508) 460-3751

Current Active Confirmed Coronavirus Cases in the City of Marlborough (02/10/2021)

Active Cases by Age (n=134)				
Age in yrs.	Count	%		
<5	7	5		
5-19	15	11		
20-29	27	20		
30-39	30	22		
40-49	10	7		
50-59	27	20		
60-69	11	8		
70-79	2	1		
80-89	3	2		
90+	2	1		



Source: Marlborough Health Dept. – 2020

^{*} Data shown is cumulative and accurate as reported to the Marlborough Health Dept. at 10:00 am on the day of posting. Numbers will be updated on MWF and may post more often as circumstances warrant. Daily fluctuations of numbers, either up or down, may occur once permanent residence is established. Data is pulled from "Event Date" in the Maven reporting system.



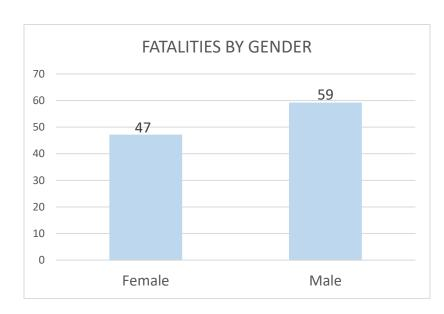
CITY OF MARLBOROUGH

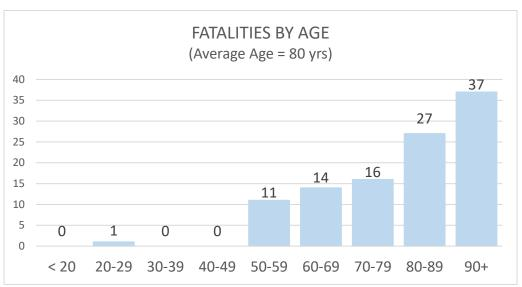
BOARD OF HEALTH

Joseph Tennyson, MD, Chair James Griffin, Vice Chair Robin Williams, Member Tel (508) 460-3751

Confirmed Coronavirus Fatalities in the City of Marlborough

(Total cases = 106, Cumulative Data) **02/10/2021**





Source: Marlborough Health Dept. – 2020

^{*} Data shown is cumulative and accurate as reported to the Marlborough Health Dept. at 10:00 am on the day of posting. Numbers will be updated on MWF and may post more often as circumstances warrant. Daily fluctuations of numbers, either up or down, may occur once permanent residence is established. Data is pulled from "Event Date" in the Maven reporting system.



CITY OF MARLBOROUGH BOARD OF HEALTH

Joseph Tennyson, MD, Chair James Griffin, Vice Chair Robin Williams, Member Tel (508) 460-3751

Total Confirmed Coronavirus Cases in the City of Marlborough (02/10/2021)

Total Cases by Age (n=4039)				
Age in yrs.	Count	%		
<5	137	3		
5-19	614	15		
20-29	688	17		
30-39	734	18		
40-49	604	15		
50-59	565	14		
60-69	343	8		
70-79	152	4		
80-89	129	3		
90+	73	2		

