

Joseph Tennyson, MD, Chair James Griffin, Vice Chair Robin Williams, Member Tel (508) 460-3751

# Confirmed Coronavirus Cases in the City of Marlborough 01/06/2021

MARLBOROUGH*		
Total Cases	3137	
Recovered	2711	
Deaths	84	
Active	342	

Ave Daily Incidence Rate per 100K population (12/20/20 – 1/02/20)**	65.6
Testing Positivity Rate (Reported weekly on Friday)	8.29%

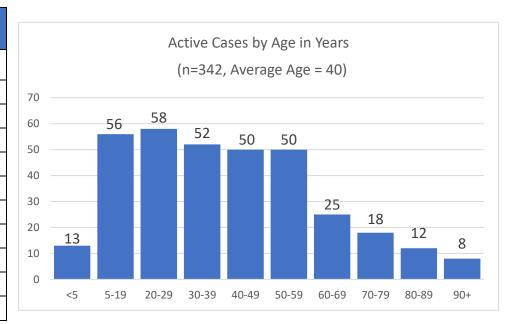
<sup>\*</sup> Data shown is cumulative and accurate as reported to the Marlborough Health Dept. at 10:00 am on the day of posting. Numbers will be updated on MWF and may post more often as circumstances warrant. Daily fluctuations of numbers, either up or down, may occur once permanent residence is established. Data is pulled from "Event Date" in the Maven reporting system.



Joseph Tennyson, MD, Chair James Griffin, Vice Chair Robin Williams, Member Tel (508) 460-3751

## Current Active Confirmed Coronavirus Cases in the City of Marlborough (01/06/2021)

Active Cases by Age (n=342)			
Age in yrs	Count	%	
<5	13	4	
5-19	56	16	
20-29	58	17	
30-39	52	15	
40-49	50	15	
50-59	50	15	
60-69	25	7	
70-79	18	5	
80-89	12	4	
90+	8	2	



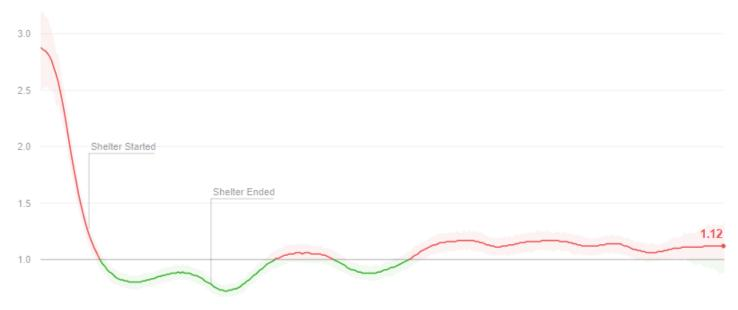
<sup>\*</sup> Data shown is cumulative and accurate as reported to the Marlborough Health Dept. at 10:00 am on the day of posting. Numbers will be updated on MWF and may post more often as circumstances warrant. Daily fluctuations of numbers, either up or down, may occur once permanent residence is established. Data is pulled from "Event Date" in the Maven reporting system.



Joseph Tennyson, MD, Chair James Griffin, Vice Chair Robin Williams, Member Tel (508) 460-3751

# EFFECTIVE REPRODUCTIO RATE\* - R<sub>t</sub> 01/06/2021

 $R_t$  is the average number of people who become infected by an infectious person. If it's above 1.0, COVID-19 will spread quickly. If it's below 1.0, infections will slow.



3/8/15/23/29 4/5/124/19/26 5/5/16/175/24/31 6/6/14/26/28 7/5/127/19/26 8/2 8/8/16/23/30 9/5/13/20/27/0/4/11/18/25/1/11/18/15/22/29/29 2/6/13/29/27/0/4/15/23/30 9/5/13/25/23/29 4/5/12/10/15/25/25/17/11/18/15/25/29/29

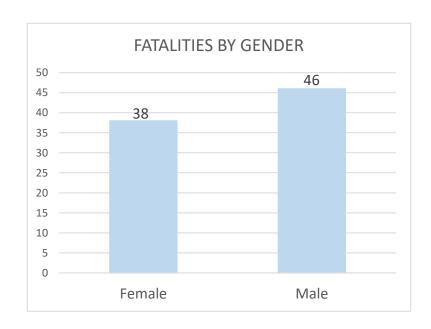
\*Source for this graph is: <a href="https://rt.live/us/MA">https://rt.live/us/MA</a>

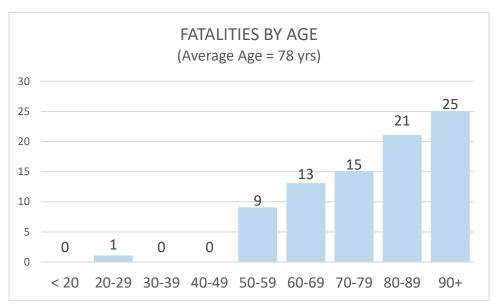


Joseph Tennyson, MD, Chair James Griffin, Vice Chair Robin Williams, Member Tel (508) 460-3751

#### **Confirmed Coronavirus Fatalities in the City of Marlborough**

(Total cases = 84, Cumulative Data) **01/06/2021** 





<sup>\*</sup> Data shown is cumulative and accurate as reported to the Marlborough Health Dept. at 10:00 am on the day of posting. Numbers will be updated on MWF and may post more often as circumstances warrant. Daily fluctuations of numbers, either up or down, may occur once permanent residence is established. Data is pulled from "Event Date" in the Maven reporting system.



### CITY OF MARLBOROUGH

**BOARD OF HEALTH** 

Joseph Tennyson, MD, Chair James Griffin, Vice Chair Robin Williams, Member Tel (508) 460-3751

# Total Confirmed Coronavirus Cases in the City of Marlborough (01/06/2021)

Total Cases by Age (n=3137)				
Age in yrs	Count	%		
<5	81	3		
5-19	452	14		
20-29	516	16		
30-39	567	18		
40-49	491	16		
50-59	446	14		
60-69	281	9		
70-79	131	4		
80-89	106	3		
90+	66	2		

