

#### CITY OF MARLBOROUGH

#### **BOARD OF HEALTH**

Joseph Tennyson, MD, Chair James Griffin, Vice Chair Phillip Short, Member Tel (508) 460-3751

### Confirmed Coronavirus Cases in the City of Marlborough 01/07/2022

MARLBOROUGH*		
Total Cases	8469	
Recovered	7280	
Deaths	132	
Active	1057	

Cum. new cases per 100K population over 7 days (12/30/21-01/05/22) <sup>+</sup>	2916.4
Average daily NEW cases Over 7 days (12/30/21-01/05/22)	181.1
Average daily ACTIVE cases Over 7 days (12/30/21-01/05/22)	729.0
Average daily incidence rate per 100K past 14 days (12/19/21-01/01/22 – reported weekly on Friday)**	195.0
Testing Positivity Rate (12/19/21-01/01/22– Reported weekly on Friday)	19.23%

<sup>+</sup> Transmission scale: Low (0 – 9.99 per 100K), Moderate (10 – 49.99 per 100K), Substantial (50-99.99 Per 100k), High (100+ per 100k) = red Link to the CDC County Data for case incidents per 100k over 7 days

Source: Marlborough Health Dept. – 2021

<sup>\*</sup> Data shown is cumulative and accurate as reported to the Marlborough Health Dept. at 8:30 am on the day of posting. Numbers will be updated on Monday, Wednesday, and Friday and may post more often as circumstances warrant. Daily fluctuations of numbers, either up or down, may occur once permanent residence is established. Data is pulled from "Event Date" in the Maven reporting system.

<sup>\*\*</sup> Data presented processed in accordance with Mass. Department of Public Health (MDPH) weekly risk category characterization which is based on the "First Positive Specimen Date" and lags several days due to lab reporting limitations. MDPH Dashboard

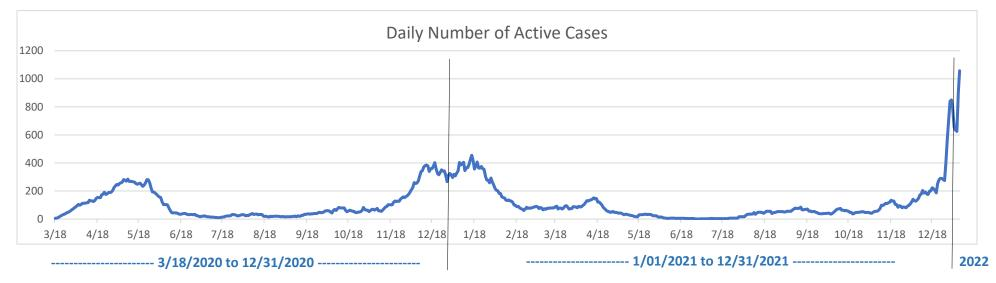


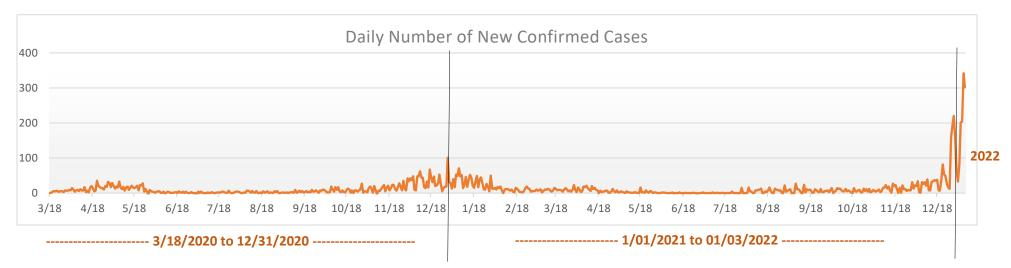
#### CITY OF MARLBOROUGH

**BOARD OF HEALTH** 

Joseph Tennyson, MD, Chair James Griffin, Vice Chair Phillip Short, Member Tel (508) 460-3751

# Trends of Confirmed Coronavirus Cases in the City of Marlborough (01/07/2022)





Source: Marlborough Health Dept. – 2021

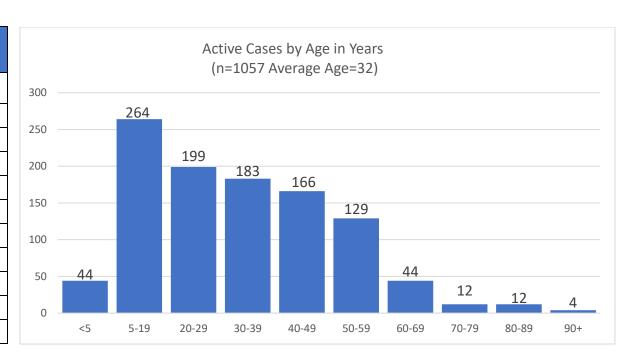


#### CITY OF MARLBOROUGH BOARD OF HEALTH

Joseph Tennyson, MD, Chair James Griffin, Vice Chair Phillip Short, Member Tel (508) 460-3751

### Current Active Confirmed Coronavirus Cases in the City of Marlborough (01/05/2022)

Active Cases by Age (n=1057)			
Age in yrs.	Count	%	
<5	44	4	
5-19	264	25	
20-29	199	19	
30-39	183	17	
40-49	166	16	
50-59	129	12	
60-69	44	4	
70-79	12	1	
80-89	12	1	
90+	4	0	



<sup>\*</sup> Data shown is cumulative and accurate as reported to the Marlborough Health Dept. at 10:00 am on the day of posting. Numbers will be updated on Monday, Wednesday and Friday and may post more often as circumstances warrant. Daily fluctuations of numbers, either up or down, may occur once permanent residence is established. Data is pulled from "Event Date" in the Maven reporting system.



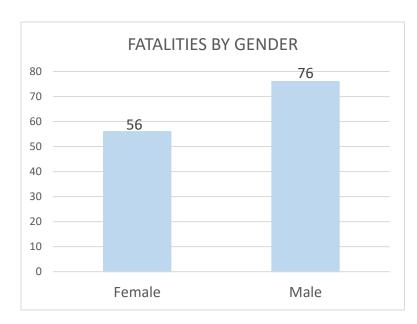
### CITY OF MARLBOROUGH

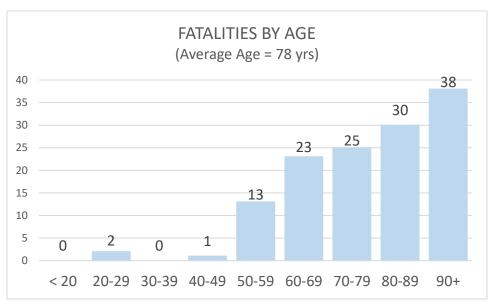
**BOARD OF HEALTH** 

Joseph Tennyson, MD, Chair James Griffin, Vice Chair Phillip Short, Member Tel (508) 460-3751

# Confirmed Coronavirus Fatalities in the City of Marlborough 01/07/2022

(Total cases = 132, Cumulative Data)





Source: Marlborough Health Dept. – 2021

<sup>\*</sup> Data shown is cumulative and accurate as reported to the Marlborough Health Dept. at 10:00 am on the day of posting. Numbers will be updated on Monday, Wednesday and Friday and may post more often as circumstances warrant. Daily fluctuations of numbers, either up or down, may occur once permanent residence is established. Data is pulled from "Event Date" in the Maven reporting system.

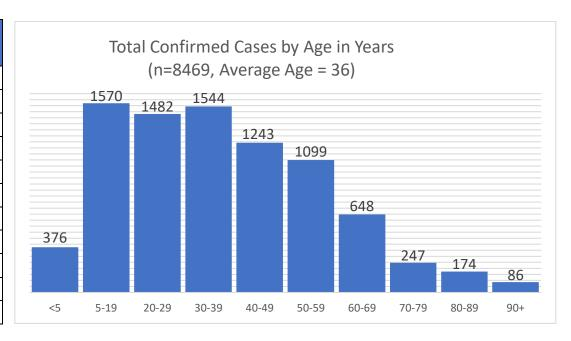


#### CITY OF MARLBOROUGH BOARD OF HEALTH

Joseph Tennyson, MD, Chair James Griffin, Vice Chair Phillip Short, Member Tel (508) 460-3751

# Total Confirmed Coronavirus Cases in the City of Marlborough (01/07/2022)

Total Cases by Age (n=8469)			
Age in yrs.	Count	%	
<5	376	4	
5-19	1570	19	
20-29	1482	17	
30-39	1544	18	
40-49	1243	15	
50-59	1099	13	
60-69	648	8	
70-79	247	3	
80-89	174	2	
90+	86	1	



<sup>\*</sup> Data shown is cumulative and accurate as reported to the Marlborough Health Dept. at 10:00 am on the day of posting. Numbers will be updated on Monday, Wednesday and Friday and may post more often as circumstances warrant. Daily fluctuations of numbers, either up or down, may occur once permanent residence is established. Data is pulled from "Event Date" in the Maven reporting system.