

CITY OF MARLBOROUGH

BOARD OF HEALTH

Joseph Tennyson, MD, Chair James Griffin, Vice Chair Phillip Short, Member Tel (508) 460-3751

Confirmed Coronavirus Cases in the City of Marlborough 11/22/2021

MARLBOROUGH*		
Total Cases	5686	
Recovered	5456	
Deaths	126	
Active	104	

Cases per 100K population over 7 days (11/14/21-11/20/21)**	211.6 *
Average daily NEW cases Over 7 days (11/14/21-11/20/21)	13.1
Average daily ACTIVE cases Over 7 days (11//14/21-11/20/21)	121.1
Testing Positivity Rate (Reported weekly on Friday)	3.58%

Link to the CDC County Data for case incidents per 100k over 7 days

* Transmission scale: Low (0 - 9.99 per 100K) = blue, Moderate (10 - 49.99 per 100K) = yellow, Substantial (50-99.99 Per 100k) = orange, High (100+ per 100k) = red

Source: Marlborough Health Dept. – 2021

^{*} Data shown is cumulative and accurate as reported to the Marlborough Health Dept. at 8:30 am on the day of posting. Numbers will be updated on Monday, Wednesday, and Friday and may post more often as circumstances warrant. Daily fluctuations of numbers, either up or down, may occur once permanent residence is established. Data is pulled from "Event Date" in the Maven reporting system.

^{**} Data presented processed in accordance with Mass. Department of Public Health (MDPH) weekly risk category characterization which is based on the "First Positive Specimen Date" and lags several days due to lab reporting limitations.



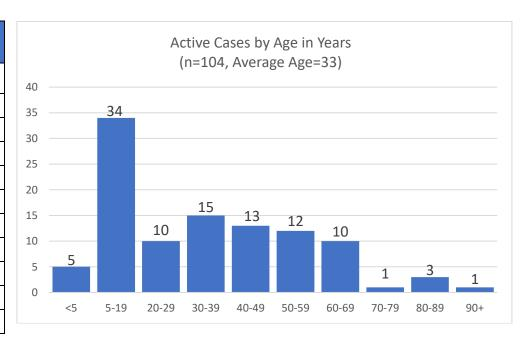
CITY OF MARLBOROUGH

BOARD OF HEALTH

Joseph Tennyson, MD, Chair James Griffin, Vice Chair Phillip Short, Member Tel (508) 460-3751

Current Active Confirmed Coronavirus Cases in the City of Marlborough (11/22/2021)

Active Cases by Age (n=104)			
Age in yrs.	Count	%	
<5	5	5	
5-19	34	33	
20-29	10	10	
30-39	15	14	
40-49	13	13	
50-59	12	12	
60-69	10	10	
70-79	1	1	
80-89	3	3	
90+	1	1	



Source: Marlborough Health Dept. – 2021

^{*} Data shown is cumulative and accurate as reported to the Marlborough Health Dept. at 10:00 am on the day of posting. Numbers will be updated on Monday, Wednesday and Friday and may post more often as circumstances warrant. Daily fluctuations of numbers, either up or down, may occur once permanent residence is established. Data is pulled from "Event Date" in the Maven reporting system.



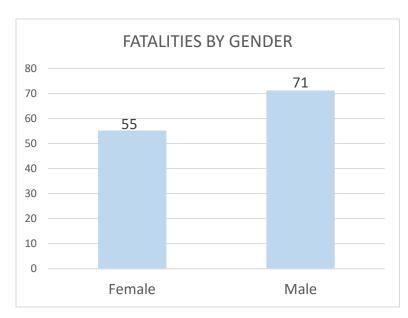
CITY OF MARLBOROUGH

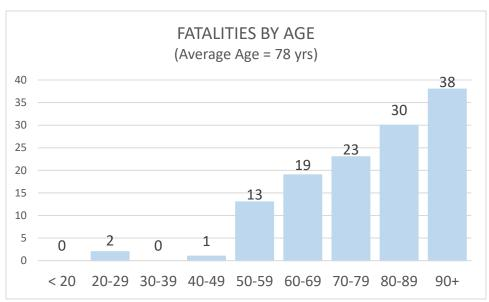
BOARD OF HEALTH

Joseph Tennyson, MD, Chair James Griffin, Vice Chair Phillip Short, Member Tel (508) 460-3751

Confirmed Coronavirus Fatalities in the City of Marlborough

(Total cases = 126, Cumulative Data) 11/22/2021





Source: Marlborough Health Dept. – 2021

^{*} Data shown is cumulative and accurate as reported to the Marlborough Health Dept. at 10:00 am on the day of posting. Numbers will be updated on Monday, Wednesday and Friday and may post more often as circumstances warrant. Daily fluctuations of numbers, either up or down, may occur once permanent residence is established. Data is pulled from "Event Date" in the Maven reporting system.

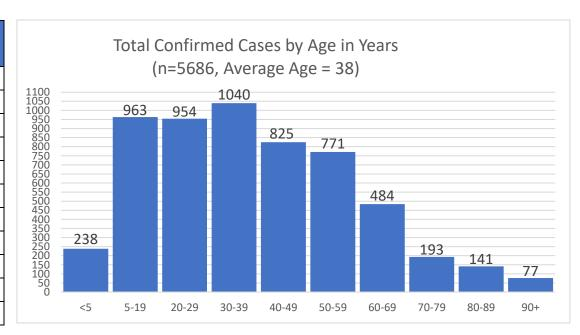


CITY OF MARLBOROUGH BOARD OF HEALTH

Joseph Tennyson, MD, Chair James Griffin, Vice Chair Phillip Short, Member Tel (508) 460-3751

Total Confirmed Coronavirus Cases in the City of Marlborough (11/22/2021)

Total Cases by Age (n=5686)			
Age in yrs.	Count	%	
<5	238	4	
5-19	963	17	
20-29	954	17	
30-39	1040	18	
40-49	825	15	
50-59	771	14	
60-69	484	9	
70-79	193	3	
80-89	141	2	
90+	77	1	



^{*} Data shown is cumulative and accurate as reported to the Marlborough Health Dept. at 10:00 am on the day of posting. Numbers will be updated on Monday, Wednesday and Friday and may post more often as circumstances warrant. Daily fluctuations of numbers, either up or down, may occur once permanent residence is established. Data is pulled from "Event Date" in the Maven reporting system.

Source: Marlborough Health Dept. -2021